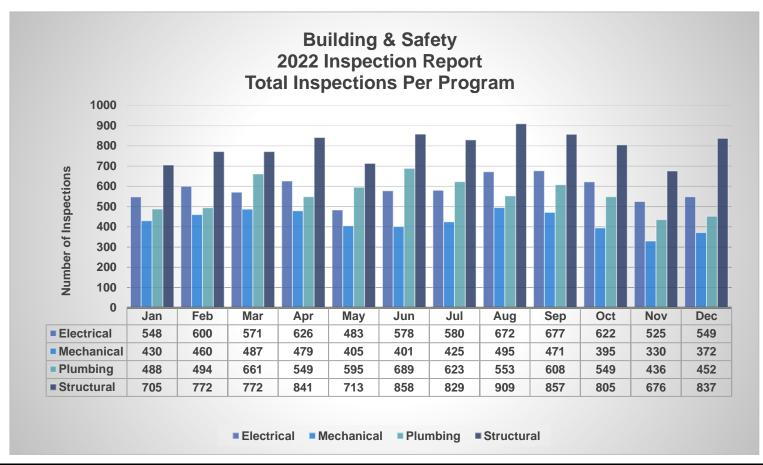


Electrical	6503	26%
Mechanical	3745	15%
Plumbing	6164	25%
Structural	8631	34%
Total Inspections YTD	25043	100%



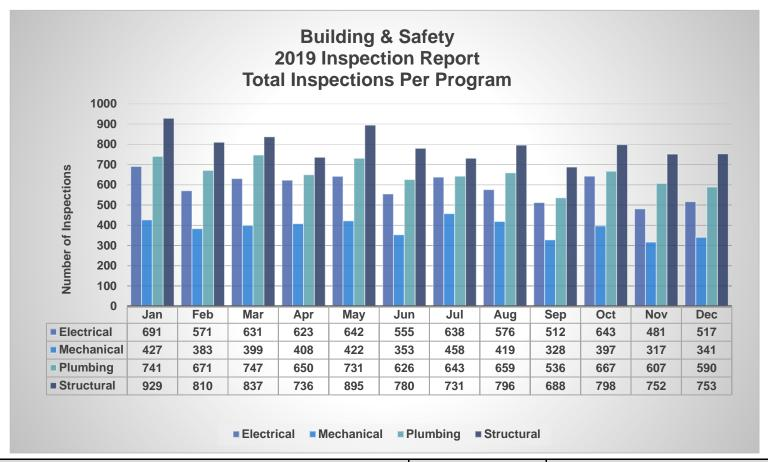
Electrical	5335	24%
Mechanical	4053	19%
Plumbing	5260	24%
Structural	7256	33%
Total Inspections YTD	21904	100%



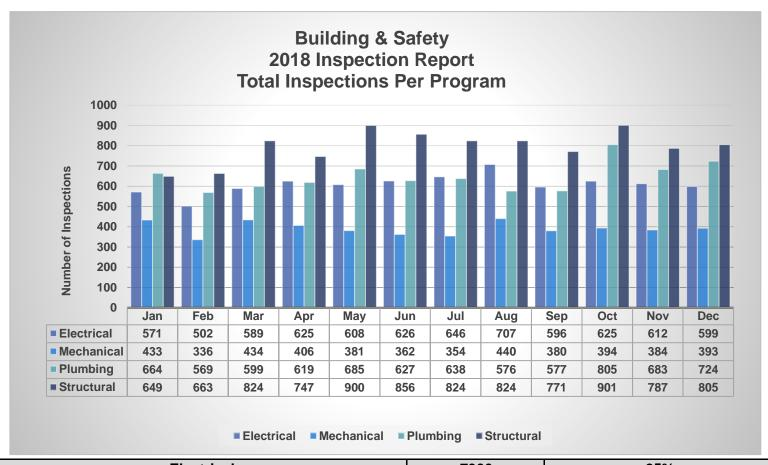
Electrical	5565	25%
Mechanical	3599	16%
Plumbing	5406	24%
Structural	7524	34%
Total Inspections YTD	22094	100%



Electrical	5389	24%
Mechanical	3428	15%
Plumbing	6040	27%
Structural	7559	34%
Total Inspections YTD	22416	100%



Electrical	4927	24%
Mechanical	3269	16%
Plumbing	5468	27%
Structural	6514	32%
Total Inspections YTD	20178	100%



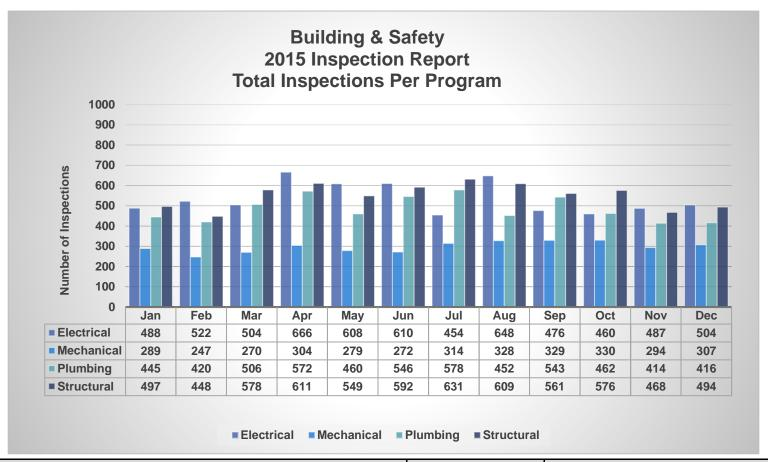
Electrical	7306	25%
Mechanical	4697	16%
Plumbing	7766	26%
Structural	9551	33%
Total Inspections YTD	29320	100%



Electrical	6138	24%
Mechanical	4351	17%
Plumbing	6568	26%
Structural	8326	33%
Total Inspections YTD	25383	100%



Electrical	5987	26%
Mechanical	4056	18%
Plumbing	5808	25%
Structural	7217	31%
Total Inspections YTD	23068	100%



Electrical	6427	29%
Mechanical	3563	16%
Plumbing	5814	26%
Structural	6614	30%
Total Inspections YTD	22418	100%